# **PRODUCT NUMBER:**DP

# PRODUCT DATA SHEET

#### **MODEL VARIATIONS**

ALSO AVAILABLE WITHOUT HOLE.


HOLE CAN BE PLACED ANYWHERE.

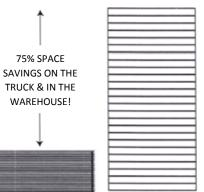
**DESCRIPTION:** DRAIN PAN

**UPDATED:** 09/08/14

AVAILABLE WITH 16 GAUGE SUPPORT RAILS + S-HOOKS FOR HANGING. (USE PART # DP-RAIL)

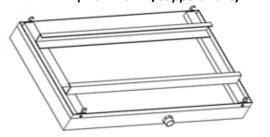
#### **#DP (Nested Drain Pan)**





25 Drain Pans both straight and flaring, showing the remarkable savings in storage space made possible by nestable pans.

## # DP-RAIL (Drain Pan w/Support Rails)



Std Gauge of Pan = 24ga
Gauge of Support Rails = 16ga
Comes with S-Hooks for hanging.
Std hole location is centered on long side.
Pan has straight sides & cannot be nested.

## **PRODUCTION DATA**

MATERIAL: FABRICATED FROM HOT DIPPED GALVANIZED STEEL SHEETS OF LOCK FORMING QUALITY PER ASTM-A653 CS TYPE B.

<sup>5</sup>∕<sub>16</sub>" HEM ON ALL EDGES.

GAUGES: 24GA, 26GA, 28GA

#### PRODUCT CHARACTERISTICS

3/4" DRAIN ATTACHED FOR FIELD INSTALLATION.

ONE PIECE SEAMLESS DESIGN.

REINFORCED BEAD FOR ADDED STRENGTH.

## **PRODUCT SIZE INFORMATION**

CUSTOM BUILT TO MEET SPECIFIC UNIT DIMENSIONS.

STANDARD DEPTH: 2"

WIDTH: 26GA - UP TO 54" WIDTH: 24GA - UP TO 43"

LENGTH: UP TO 96"

## **NOTES:**

DUE TO FLARE OF NESTED PANS, THE TOP OUTSIDE DIMENSIONS ARE 1" LARGER THAN THE BASE OF THE PAN.

THE TOP OF THE PAN FLARES OUT ½" ON EACH SIDE. (FOR EXAMPLE: IF THE DRAIN PAN DIMENSIONS ORDERED ARE 24X32, THE BASE OF THE PAN WILL BE 24X32 BUT THE OUTER TOP DIMENSIONS WILL BE 25X33).

SPECIFY LOCATION OF HOLE WHEN ORDERING. (STANDARD HOLE ON NESTED PANS IS OFFSET 5 1/2" ON RIGHT OF LONG SIDE)

Snap-Rite
Manufacturing, Inc.

232 N Ida St (PO Box 577) Coats, NC 27521

PH: 910-897-4080 FX: 910-897-0355 6285 Peterson Road Lake Park, GA 31636 PH: 229-559-3772 FX: 229-559-9965