INDOOR COILS



RCBA-/RCGA-/ RCGJ-/RCHA-/ RCHJ-/RCHL- MULTIFLEX® CASED OR UNCASED INDOOR COILS

AIRFLOW CAPACITIES 600-2000 CFM [218-944 L/s]

Rheem® Indoor Coils are designed for use with Rheem outdoor units and are available in upflow, downflow and horizontal configurations. All configurations are convertible to any of the other airflow possibilities.

The MultiFlex® coils provide capacities ranging from 18,000 to 60,000 BTUH [5.27 to 17.58 kW].

The patented single-row, single-coil pleated concept results in extremely low pressure drops and corresponding easy cleaning.

Front refrigerant and drain connection add to ease of installation. Coils can be field modified for left side refrigerant connections and side connections on some models. Double stacked coils are side refrigerant connect only with front condensate.

Engineering Features

- Constructed of enhanced aluminum fins bonded to inner grooved copper tubing.
- Coils have sweat fitting refrigerant connections.
- Primary condensate drain connections are ³/₄" [19 mm] FN PT
- Coils are A.R.I. certified for system application with a wide variety of Rheem outdoor units.
- Condensate drain pan is constructed of a high grade, heat resistant, corrosion free polymer material.
- Double-wall construction offers sturdiness along with dead air space insulation and sound attenuation.
- Internally checked TX valves are used on high efficiency heat pump coils for quieter refrigerant metering.





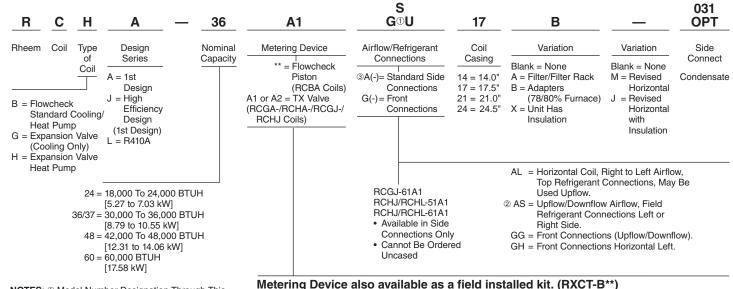




"CERTIFIED UNDER THE A.R.I. CERTIFICATION PROGRAM—A.R.I. STANDARDS 210 & 240"



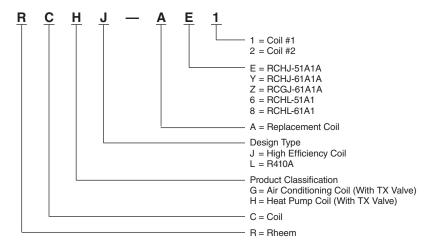
MODEL NUMBER IDENTIFICATION



NOTES: ① Model Number Designation Through This Character for Uncased Coils.

- ② May Be Used in Horizontal Position with the Addition of Horizontal Drain Pan Kits.
- ® Double coils RCGJ/RCHJ/RCHL-51A1 and 61A1 are not available with "F" or "H" airflow direction (front connection).

DOUBLE STACKED COILS FOR REPLACEMENT



Current end items are:

RCGJ-AZ1 RCHJ-AE1 RCHJ-AY1 RCGJ-AZ2 RCHJ-AE2 RCHJ-AY2

RXCT- EXPANSION VALVE CONVERSION KIT FOR RCBA INDOOR COILS

Use an expansion valve kit to convert RCBA- indoor coils to RCGA-/RCGJ-/RCHA- and RCHJ- Coils

EXPANSION VALVE KIT	WITH RCBA- COIL	RESULTING COIL	APPLICATION MODELS	PISTON SIZE
RCGA- APPLICATION	NS—COOLING ONLY MODE	LS		
RXCT-BCA	RCBA-24	RCGA-24A1	11/2 Ton [5.28 kW]	.099
RXCT-BCB	RCBA-24	RCGA-24A2	2 Ton [7.03 kW]	.120
RXCT-BCC	RCBA-36/37	RCGA-37A1	21/2 Ton [8.79 kW]	.140
RXCT-BCD	RCBA-36/37	RCGA-36A2	3 Ton [10.55 kW]	.157
RXCT-BCE	RCBA-48	RCGA-48A1	31/2 Ton [12.31 kW] & 4 Ton [14.07 kW]	.157
RCGJ- APPLICATION	IS—COOLING ONLY MODE	LS		
RXCT-BCA	RCBA-36/37	RCGJ-24A1	1 ¹ / ₂ Ton [5.28 kW]	.099
RXCT-BCB	RCBA-36/37	RCGJ-24A2	2 Ton [7.03 kW]	.120
RXCT-BCG	RCBA-48	RCGJ-36A1	21/2 Ton [8.79 kW]	.120
RXCT-BCH	RCBA-48	RCGJ-36A2	3 Ton [10.55 kW]	.140
RXCT-BCJ	RCBA-60	RCGJ-48A1	31/2 Ton [12.31 kW]	.140
RXCT-BCK	RCBA-60	RCGJ-60A1	4 Ton [14.07 kW] & 5 Ton [17.58 kW]	.157
RXCT-BCZ	Two RCBA-60 Coils	RCGJ-61A1	Application Model: 5 Ton [17.58 kW] Valve Size: Coil 1 = 4 Ton [14.07 kW] Coil 2 = 11/2 Ton [5.28 kW]	.140 Coil 1 .120 Coil 2
RCHA- APPLICATION	NS—HEAT PUMP MODELS	I1 SEER		
RXCT-CHA	RCBA-24XX	RCHA-24A1	11/2 Ton [5.28 kW]	.099
RXCT-CHB	RCBA-24XX	RCHA-24A2	2 Ton [7.03 kW]	.120
RXCT-CHC	RCBA-36XX/37XX	RCHA-36A1	21/2 Ton [8.79 kW]	.140
RXCT-CHK	RCBA-36XX/37XX	RCHA-36A2	3 Ton [10.55 kW]	.140
RXCT-CHL	RCBA-48XX	RCHA-48A1	31/2 Ton [12.31 kW] and 4 Ton [14.07 kW]	.140
RXCT-CHM	RCBA-60XX	RCHA-60A1	5 Ton [17.58 kW]	.157
RCHJ- APPLICATION	IS—HEAT PUMP MODELS 1	2-14 SEER		
RXCT-CHA	RCBA-36/37	RCHJ-24A1	1 ¹ / ₂ Ton [5.28 kW]	.099
RXCT-CHB	RCBA-36/37	RCHJ-24A2	2 Ton [7.03 kW]	.120
RXCT-CHC	RCBA-48	RCHJ-36A1	21/2 Ton [8.79 kW]	.140
RXCT-CHD	RCBA-48	RCHJ-36A2	3 Ton [10.55 kW]	.140
RXCT-CHE	RCBA-60	RCHJ-48A1	31/2 Ton [12.31 kW]	.140
RXCT-CHH	RCBA-60	RCHJ-48A2	4 Ton [14.07 kW]	.157
RXCT-CHJ	RCBA-60	RCHJ-60A1	5 Ton [17.58 kW]	.140
RXCT-CHF	Two RCBA-60 Coils	RCHJ-51A1	Application Model: 4 Ton [14.07 kW] Valve Size: Coil 1 = 3 Ton [10.55 kW] Coil 2 = 11/2 Ton [5.28 kW]	.120 Coil 1 .086 Coil 2
RXCT-CHG	Two RCBA-60 Coils	RCHJ-61A1	Application Model: 5 Ton [17.58 kW] Valve Size: Coil 1 = 4 Ton [14.07 kW] Coil 2 = 11/2 Ton [5.28 kW]	.140 Coil 1 .086 Coil 2

Coil 1 = Return air from space.

REFRIGERANT METERING—RCBA Coils

PISTON SIZES (PART NUMBER 61-23414-**)

MODEL/SIZE	RPKA- HE	AT PUMP	RAKA- CONDENSING UNITS					
TON [kW]	JAZ, CAZ, DAZ SCROLL MODELS	JAS, CAS, DAS RECIP. MODELS	JAZ, CAZ, DAZ SCROLL MODELS	CAS, DAS RECIP. MODELS				
-018/1.5 [5.28]	53	53	53	53				
-024/2.0 [7.03]	59	62	57	57				
-030/2.5 [8.79]	65	70	65	65				
-036/-037/3.0 [10.55]	65	73	65	73				
-042/3.5 [12.31]	78	78	73	78				
-048/4.0 [14.07]	82	82	82	76				
-060/5.0 [17.58]	89	89	89	89				

^[] Designates Metric Conversions

Coil 2 = Return air from Coil #1.

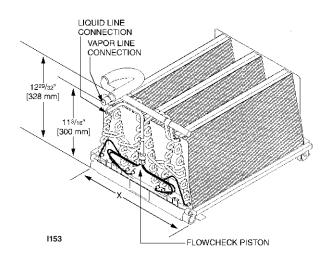
Kits may be used for conversion of side or front connect with the exception of the RXCT-BCZ, RXCT-CHF, and RXCT-CHG, which is side connect only.

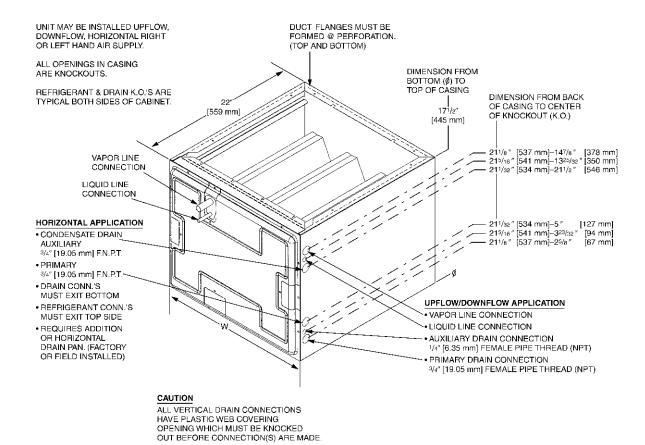
UNIT DIMENSIONS & WEIGHTS—RCBA-/RCGA-/RCGJ-/RCHA-/RCHJ-/RCHL- CASED AND UNCASED COILS

				IECTION		ı	JNIT WEIGH	T (LBS.) [Kg	1]		
MODEL NUMBER	UNCASED COIL "X" IN. [mm]	STANDARD CASED COIL	sv	IN.) [mm] VEAT		ASED DIL		DARD D COIL		OIL WITH RAIN PAN	
	A IN. [IIIII]	"W" IN. [mm]	LIQUID I.D.	SUCTION I.D.	WT.	SHIP WT.	WT.	SHIP WT.	WT.	SHIP WT.	
RCBA-24	12 ¹ / ₄ [311]	14 [356]			15 [6.80]	17 [7.11]	32 [14.51]	34 [15.42]	37 [16.78]	39 [17.69]	
RCGA-24A1/A2 RCHA-24	121/4 [311]	14 [356]			16 [7.26]	18 [8.16]	35 [15.88]	37 [16.78]	38 [17.24]	40 [18.14]	
RCBA-36/37	153/4 [400]	171/2 [445]	1		20 [9.07]	22 [9.98]	39 [17.69]	41 [18.60]	44 [19.96]	47 [21.31]	
RCGA-36/37 RCGJ-24A2 RCGJ-24A1 RCHL-24A1 RCHA-36A1/A2 RCHJ-24A1 RCHJ-24A2	15³/4 [400]	171/2 [445]		3/4 [19]	3/4 [19]	21 [9.53]	23 [10.43]	40 [18.14]	42 [19.05]	45 [20.41]	48 [21.77]
RCBA-48	191/4 [489]	21 [533]	1		26 [11.79]	29 [13.15]	46 [20.87]	49 [22.22]	52 [23.59]	55 [24.95]	
RCGA-48 RCGJ-36A1 RCHL-36A1 RCGJ-36A2 RCHA-48 RCHJ-36A1 RCHJ-36A2 RCHL-36A2	191/4 [489]	21 [533]	³ /8 [10]		27 [12.25]	30 [13.61]	47 [21.32]	50 [22.68]	53 [24.04]	56 [25.40]	
RCBA-60	223/4 [578]	241/2 [622]			32 [14.51]	35 [15.88]	54 [24.49]	57 [25.85]	60 [27.22]	64 [29.03]	
RCGA-60 RCGJ-48A1 RCHL-48A1 RCHJ-48A2 RCHJ-60A1 RCGJ-60A1 RCHJ-48A1 RCHA-60 RCHL-60A1	223/4 [578]	241/2 [622]		7/8 [22]	33 [14.97]	36 [16.33]	55 [24.95]	58 [26.31]	61 [27.67]	65 [29.48]	
RCHJ-51A1 RCHL-51A1 RCGJ-61A1 RCHJ-61A1 RCHL-61A1	N/A	241/2 [622]			N/A	N/A	110	116	122	130	

^[] Designates Metric Conversions

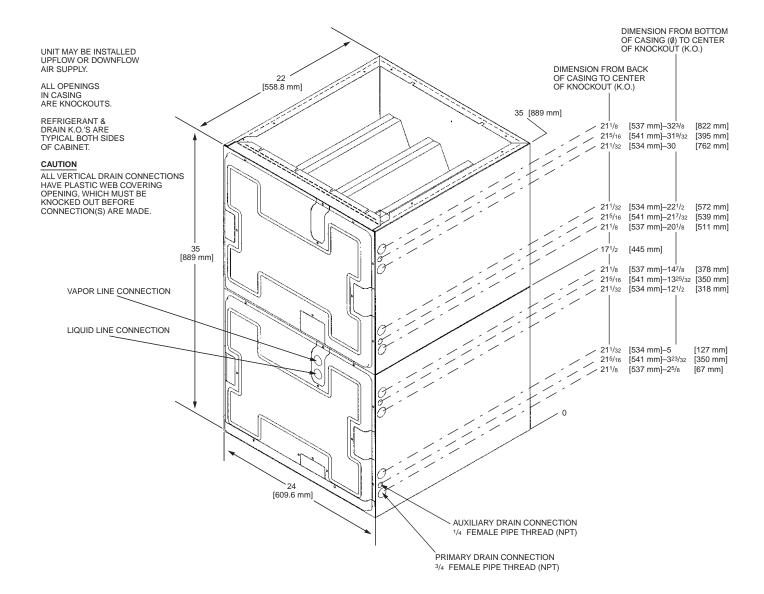
UNIT DIMENSIONS & WEIGHTS— RCBA-/RCGA-/RCGJ-/RCHA-/RCHJ-/RCHL- CASED AND UNCASED COILS (cont.)





DOUBLE STACKED COILS

RCHJ-51A1 RCHL-51A1 RCGJ-61A1 RCHJ-61A1 RCHL-61A1



RCBA-/RCGA-/RCGJ-/RCHA-/RCHJ-/RCHL- SUPPLY & RETURN AIR DIMENSIONS

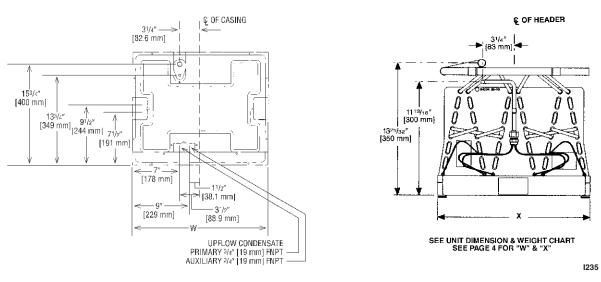
UPFLOW/HORIZONTAL

CABINE	T WIDTH	14" [356]	17.5" [445]	21" [533]	24.5" [622]
SUPPLY AIR	"W" IN. [mm]	13" [330]	16 ¹ /2" [419]	20" [508]	231/2" [597]
SUPPLI AIR	"D" IN. [mm]	195/8" [498]	195/8" [498]	195/8" [498]	195/8" [498]
RETURN AIR	"W" IN. [mm]	13" [330]	16 ¹ /2" [419]	20" [508]	231/2" [597]
NETURN AIR	"D" IN. [mm]	19 ⁷ /8" [505]			

DOWNFLOW

CABINET	r width	14" [356]	17.5" [445]	21" [533]	24.5" [622]
SUPPLY AIR	"W" IN. [mm]	13" [330]	16 ¹ / ₂ " [419]	20" [508]	231/2" [597]
SOFFLIAIR	"D" IN. [mm]	19 ⁷ /8" [505]	197/8" [505]	19 ⁷ /8" [505]	197/8" [505]
RETURN AIR	"W" IN. [mm]	13" [330]	16 ¹ /2" [419]	20" [508]	231/2" [597]
KLIONNAIK	"D" IN. [mm]	195/8" [498]	195/8" [498]	195/8" [498]	19 ⁵ /8" [498]

"G(-)" FRONT CONNECTION FOR RCBA-/RCGA-/RCGJ-/RCHA-/RCHJ-/RCHL-



Front Connection
Designated as (G) in model number.

PHYSICAL DATA

COIL MODEL NUMBER	APPROX. DESIGN AIRFLOW RANGE (CFM) [L/s]	FACE AREA (SQ. FT.) [m ²]	FINS/IN.	NUMBER OF SLABS
RCBA-/RCGA-/RCHA-24**	600-800 [283.1-377.6]	5.07 [.471]		4
RCGJ-/RCHJ-/RCHL-24**	600-800 [283.1-377.6]	7.60 [.706]		6
RCBA-/RCGA-/RCHA-36/37**	1000-1200 [471.1-566.3]	7.60 [.706]		6
RCGJ-/RCHJ-/RCHL-36**	1000-1200 [471.1-566.3]	10.13 [.941]		8
RCBA-/RCGA-/RCHA-48**	1400-1600 [660.7-755.1]	10.13 [.941]	18	8
RCGJ-/RCHJ-/RCHL-48**	1400-1600 [660.7-755.1]	12.67 [1.18]		10
RCBA-/RCGA-/RCGJ-/RCHA-60**	2000 [943.9]	12.67 [1.18]		10
RCHJ-/RCHL-51**	1600 [755.1]	12.67 [1.18]		2-10 Slab Coils
RCGJ-/RCHJ-/RCHL-61**	1800-2000 [849.5-943.9]	12.67 [1.18]		2-10 Slab Coils

NOTES: **—Indicates piston size on RCBA coils and TX valve on RCGA-/RCHA-/RCGJ- and RCHJ-/RCHL- coils.

UNCASED COIL APPLICATION—REPLACEMENT OR * UNITS WITHOUT COILS

COIL	NO.					ELE	CTRIC F	URNAC	CE OR I	IEAT P	UMP AII	R HAND	LER				
MODEL	COIL	1	4		1	7		21			24				25		
NUMBER SLABS		-BEA	-ВНА	-BEA	-ВНА	-ВНВ	-BHJ	-BEA	-ВНА	-ВНВ	-BHJ	-BEA	-ВНА	-ВНВ	-BHJ	-ВНВ	-BHJ
RC(-)A-24	4	Х	Х														
RC(-)J/RC(-)L-24	6					Х	Х										
RC(-)A-36	6			Х	Х												
RC(-)A-37	6			Х	Х												
RC(-)J/RC(-)L-36	8									Х	Х						
RC(-)A-48	8							Х	Х								
RC(-)J/RC(-)L-48	10													Х	Х		
RC(-)A-60	10											Х	Х				
RC(-)J/RC(-)L-60	10													Х	Х	Х	Х
RC(-)J/RC(-)L-51	2-10													Х	Х		
RC(-)J/RC(-)L-61	2-10															Х	Х

NOTES: *Requires coil code "A" (without coil—with plenum) in unit model number.

All require horizontal drain pan accessory (RXBD-CA) for horizontal applications.

See Page 2 for double stacked RC(-)J-51/61 replacement coil numbers.

Cabinet widths 14 = 14" [355.6], 17 = 17.5" [444.5], 21 = 21" [533.4], 24 & 25 = 24.5" [622.3].

(-) = Coil Type

B = Flowcheck

G = Expansion Valve—Cooling Only H = Expansion Valve—Heat Pump

CASED COIL APPLICATION

Coil can be matched to heating products as listed in table below.

NO 05	0011				FURN	_						FURI	_			OIL FURNACE						
NO. OF COIL	COIL PLENUM	78				OWNF		Ł		90 PL							PLUS					N
SLABS	_		НС	RIZO	NTAL	MODEL	_S		но	RIZON	TAL C	ONDE	NSING	à MOD	ELS		& HOI	RIZON	ITAL N	IODEI	LS	
SLADS	WIDIII	05E	07E	10A	07G	10B	12	15	04EM	06EM	07EM	07EY	09EZ	10EZ	12ER	056	067	084	095	112	130	150
4	14	Α																				
4	17.5		A & B	A & B	A & B				A & B	A & B	A & B											
4	21											A & C	A & C	A & C		A & C	A & C					
6	17.5	Е	Α	Α	Α				Α	Α	Α											
6	21					A & B						A & B	A & B	A & B		Α	Α					
6	24.5						A & C	A & C							A & C			Α	Α	Α		
8	21				Е	Α						Α	Α	Α		Α	Α					
8	24.5						A & B	A & B							A & B			A & B	A & B	A & B		
10	24.5					Е	Α	Α							Α			Α	Α	Α	D	D
FUR	NACE	14		17.5		21	24	.5		17.5			21		24.5	2	.1		24.5		2	:8
WIDTH	IN. [mm]	[355.6]		[444.5]]	[533.4]	[62	2.3]		[444.5]			[533.4]		[622.3]	[53	3.4]		[622.3]		[71	1.2]

NOTES: BOLD AREAS INDICATE FLUSH FIT APPLICATIONS

- A—Upflow/Downflow/Horizontal Application. Horizontal application requires factory installed horizontal drain pan or field installed horizontal drain pan accessory RXBD-DA (One pan fits all).
- B—Upflow/Downflow/Horizontal Application. Requires use of RXBA-AA internal coupler accessory designated by "B" (with adapter) in coil model number.
- C—Upflow/Downflow/Horizontal Application. Requires use of RXBA-AB internal coupler accessory designated by "B" (with adapter) in coil model number.
- D—Requires plenum adapter accessory RXBA-AE (Upflow application only).
- E—Upflow, Upflow/Horizontal and Horizontal "Only" application requires external plenum adapter accessory RXBA-AC. Downflow/Horizontal application requires external plenum adapter accessory RXBA-AD.

RCBA-/RCGA-/RCGJ-/RCHA-/RCHJ-/RCHL—PRESSURE DROP

Cased Coil Size In.	[mm]	14 [3	55.6]	17 ¹ /2 [444.5]	21 [5:	33.4]	24 ¹ / ₂ [622.3]		
No. of Coil Slabs		4	4	6	6	8	,	10		
Coil Cooling Size		-018	-024	-018①, -024	D, -030, -036	-030①, -036①), -042, -048	-042①, -0	48①, -060	
Coil Position (Airflo	v)	Up	Down	Up	Down	Up	Down	Up	Down	
		AIRFLOW CFM [L/s]								
	.05 [.01]	578 [272.8]	521 [245.9]	752 [354.9]	673 [317.6]	895 [422.4]	764 [360.6]	1005 [474.3]	885 [417.7]	
Static Pressure	.10 [.02]	889 [419.6]	827 [390.3]	1113 [525.3]	977 [461.1]	1299 [613.1]	1103 [520.6]	1559 [437.8]	1308 [617.3]	
Drop Through Wet Cooling Coil In.	.15 [.04]	1158 [546.5]	977 [461.1]	1416 [668.3]	1244 [587.1]	1641 [774.5]	1386 [654.1]	1939 [915.1]	1605 [757.5]	
W.C. [kPa]	.20 [.05]	1346 [635.2]	1149 [542.3]	1647 [777.3]	1413 [666.9]	1960 [925.0]	1637 [772.6]	2271 [1071.8]	1883 [888.7]	
	.25 [.06]	1546 [729.6]	1271 [599.8]	1876 [885.4]	1633 [770.7]	2187 [1032.1]	1826 [861.8]	2552 [1204.4]	2134 [1007.1]	
	.30 [.07]	1665 [785.8]	1401 [661.2]	2065 [974.6]	1784 [841.0]	2429 [1146.4]	2013 [950.0]	2890 [1363.9]	2365 [1116.2]	

NOTES: * Air pressure drop for horizontal airflow is the same as that shown for upflow.

For RCGJ-61, RCHJ-51 and RCHJ- double the static pressure drop shown for 10 slab coil.

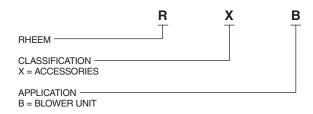
ACCESSORIES

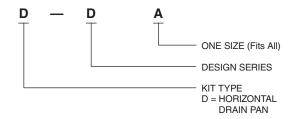
HORIZONTAL DRAIN PAN KIT RXBD-DA

This horizontal drain pan accessory is for installation in cased indoor cooling coils for gas or oil furnaces **ONLY**. This accessory allows an upflow/downflow coil to be converted for horizontal application. The same drain pan fits all RCBA-/RCGA-/RCGJ-/RCHA-/RCHJ-/RCHL- coils. (Kit has metal drain pan extension).

HORIZONTAL DRAIN PAN KIT RXBD-CA

This horizontal drain pan accessory is for installation in indoor cooling coils for air handlers **ONLY.** This accessory allows an upflow/downflow coil to be converted for horizontal applications. The same drain pan fits all RCBA-/RCGA-/RCGJ-/RCHA-/RCHJ-/RCHL- coils. (Kit has no metal drain pan extension.) (For RCHJ-51A1, RCHL-51A1, RCHJ-61A1 and RCHL-61A1 two pans are required).





[] Designates Metric Conversions

GENERAL TERMS OF LIMITED WARRANTY

Rheem will furnish a replacement for any part of this product which fails in normal use and service within the applicable period stated, in accordance with the terms of the limited warranty.

For Complete Details of the Limited Warranty, Including Applicable Terms and Conditions, See Your Local Installer or Contact the Manufacturer for a Copy.

*This five year limited warranty is applicable only to single-phase products installed in residential applications on or after January 1, 2001.

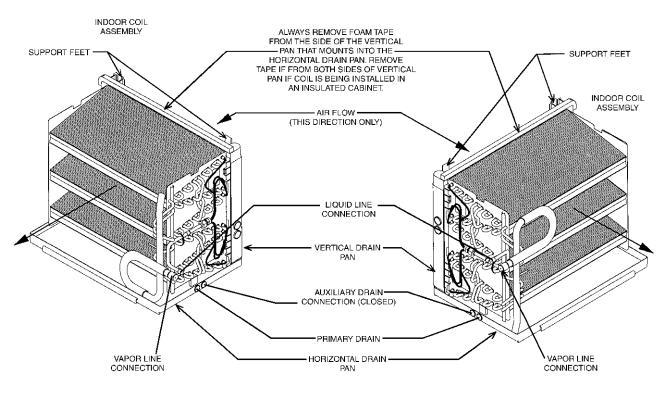
¹ RCGJ- and RCHJ- coils.

ACCESSORIES (continued)

RCBA-/RCGA-/RCGJ-/RCHA-/RCHJ-/RCHL- HORIZONTAL INDOOR COIL ASSEMBLY

Figure 1. Indoor coil and drain pan set-up for horizontal left-hand air supply. Designated as (L) in model number. Side connection coil shown.

Figure 2. Indoor coil and drain pan set-up for horizontal right-hand air supply. Designated as (R) in model number. Side connection coil shown.



*Foam Tape

Foam tape is factory installed on the sides of the vertical drain pan if the coil is provided in a coil casing. Foam tape is shipped loose with uncased coils.

If uncased coil is installed vertical in a coil casing or air handler, install the foam tape on the sides of the vertical drain pan.

If installed horizontal, **DO NOT** install foam tape on the side of the vertical drain pan that fits into the horizontal drain pan. Remove foam tape, if already attached, from the side of the vertical drain pan that fits into the horizontal drain pan.

If coil, vertical or horizontal, is installed in coil casing or air handler with optional "Florida Insulation," **DO NOT** install foam tape on either side of the vertical drain pan.

ACCESSORIES (continued)

INTERNAL COUPLER ACCESSORY RXBA-AA AND RXBA-AB

This internal coupler accessory is for installation in cased indoor cooling and heat pump coils. This allows a nominal size coil to be installed in the next larger size casing to be used on a gas or oil furnace. NOTE: This accessory is for installation in coil casings to fit gas or oil furnaces only—this accessory must not be used on electric furnaces or heat pump air handlers. The RXBA-AA can be ordered factory installed by both designating the next size larger casing width and by designating a "with adapter" (B) in the coil model number.

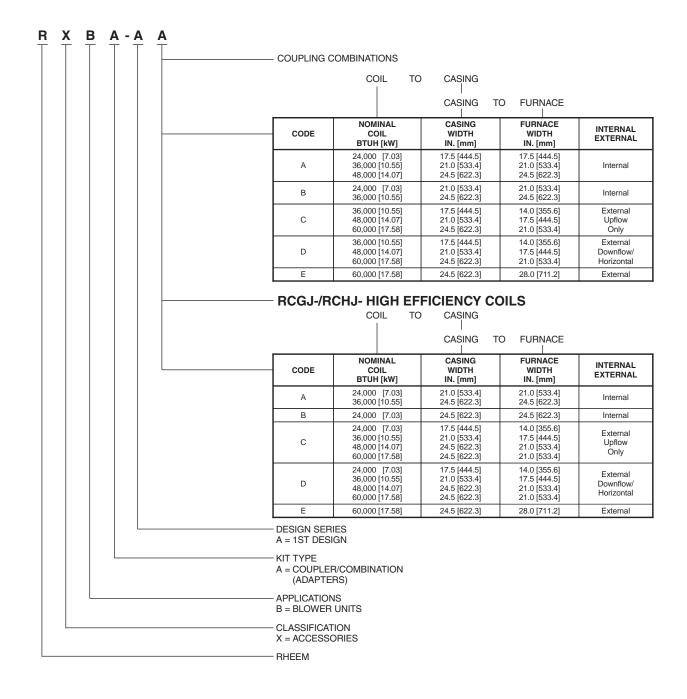
PLENUM ADAPTER ACCESSORY RXBA-AC AND RXBA-AD

This plenum adapter accessory is for installation on cased indoor cooling and heat pump coils. This allows a nominal size

cased coil to be installed on the next smaller size gas or oil furnace. NOTE: This accessory is for installation on coil casings to fit gas or oil furnaces only—this accessory must not be used on electric furnaces or heat pump air handlers. The RXBA-AC (Upflow Only) can be ordered factory installed by designation as "with adapter" (B) in the coil model number. The RXBA-AD for Downflow/Horizontal applications can be ordered separately through the order center.

PLENUM ADAPTER ACCESSORY RXBA-AE

This plenum adapter accessory is for use with the 24.5" [622.3 mm] wide cased indoor cooling and heat pump coils. This allows a 24.5" [622.3 mm] wide cased coil to be installed on a 28" [711.2 mm] wide oil furnace.



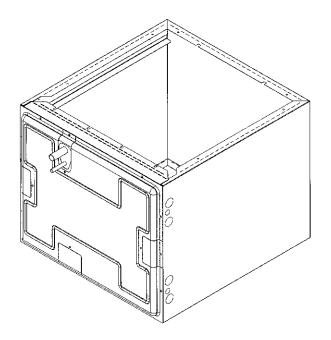
RXBC-INDOOR COIL CASING

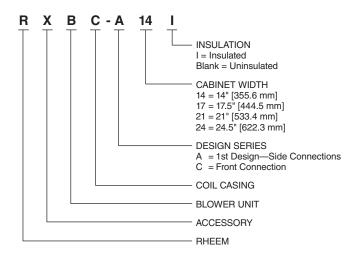
UNIT DIMENSIONS & WEIGHTS—RXBC-INDOOR COIL CASINGS

MODEL	WIDTH	HEIGHT	DEPTH	UNIT	WEIGHT	SUPP	LY ①	RETURN 2		
NUMBER	"W" IN. [mm]	IN. [mm]	IN. [mm]	WT. [Kg]	SHIP WT. [Kg]	WIDTH IN. [mm]	DEPTH IN. [mm]	WIDTH IN. [mm]	DEPTH IN. [mm]	
RXBC-*14	14 [356]			17 [7.11]	19 [8.62]	13 [330]		13 [330]		
RXBC-*17	17 ¹ / ₂ [445]	17 1/2	22	19 [8.62]	21 [5.33]	16 ¹ / ₂ [419]	195/8	16 ¹ / ₂ [419]	197/8	
RXBC-*21	21 [533]	[445]	[559]	20 [9.07]	23 [10.43]	20 [508]	[498]	20 [508]	[505]	
RXBC-*24	241/2 [622]			22 [9.98]	25 [11.34]	231/2 [597]		231/2 [597]	1	

NOTES: ① Supply dimensions for upflow & horizontal units. This is return dimensions for downflow units.

- ② Return dimensions for upflow & horizontal units. This is supply dimensions for downflow units.
- *A = Side Connection; G = Front Connection





When using RCGJ-61A1, RCHJ-51A1 or RCHJ-61A1 (double stacked coils) use two RXBC-A24 casings.

[] Designates Metric Conversions

AIR BYPASS FRAME FOR UNCASED COILS—(STANDARD ON ALL UNCASED COILS)

To prevent air bypass around the drain pan, coil support frames are provided with each uncased coil.



Coil support frame is only used when coil is installed in other than standard coil casing. I423

Before proceeding with installation, refer to installation instructions packaged with each model, as well as complying with all Federal, State, Provincial, and Local codes, regulations, and practices. RHEEM
AIR CONDITIONING
DIVISION

5600 Old Greenwood Road, Fort Smith, Arkansas 72908

