

PROJECT NAME		
LOCATION		
ARCHITECT		
ENGINEER		
CONTRACTOR		
SUBMITTED BY	DATE	
	UNIT SUMMARY	
Quantity		
Unit Designation		
Model No.		
Total Cooling		
Sensible Cooling		
Air Ent. Evaporator		
Air Lvg. Evaporator		
Heating Input		
Heating Output		
CFM/ESP		
EER/SEER		
Electrical		
Minimum Ampacity		
MinMax. Breaker		
Net Unit Weight		
Accessory		
Catalog Form Number		
ACCESSORIES:	NOTES:	

## SUBMITTAL SHEET FOR RAWL- SERIES 10, 12.5, 15 & 20 TONS [35.17, 44.0, 52.8 & 70.3 kW] HIGH EFFICIENCY CONDENSING UNITS

JOB NAME LOCATION ORDER NO. UNIT MODEL NO. SUBMITTED FOR APPROVAL RECORD COIL MODEL NO. AIR HANDLER MODEL NO.

#### **UNIT DATA**

#### **COOLING PERFORMANCE**

TOTAL CAPACITY* MBH [kW]	
SENSIBLE CAPACITY* MBH [kW]	
OUTDOOR DESIGN TEMP $\$ °F [°C] DB	
TEMP. OF AIR ENTERING EVAPORATOR COIL °F [°C] DB	
°F [°C] WB	
POWER INPUT REQUIREMENT kW	

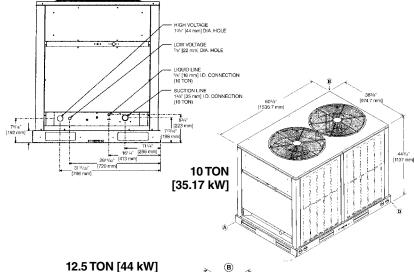
#### **ELECTRICAL DATA**

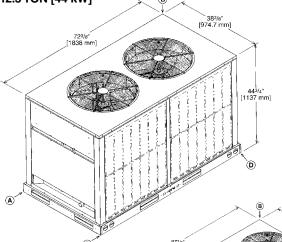
POWER SUPPLY	Hz
TOTAL UNIT AMPACITY	_AMPS
MAXIMUM OVERCURRENT DEVICE FUSES/HACR BREAKER	_AMPS

#### **CLEARANCES**

SERVICE ACCESS SIDE	36"	[914 mm]
ENDS	24"	[610 mm]
ABOVE UNIT	60"	[1524 mm]

#### **CONTROL ACCESS SIDE VIEW - ALL MODELS**





### CORNER WEIGHTS (LBS.) [kg]

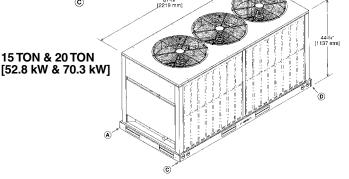
MODEL	TOTAL WEIGHT	Corner Weights, Lbs. [kg]			
MODEL	LBS. [kg]	Α	В	С	D
RAWL-120	501 [227]	123 [56]	132 [60]	119 [54]	127 [58]
RAWL-125	586 [266]	144 [65]	154 [70]	139 [63]	149 [67]
RAWL-150	650 [295]	160 [72]	171 [78]	154 [70]	165 [75]
RAWL-180	746 [338]	183 [83]	196 [89]	177 [80]	189 [86]
RAWL-240	952 [432]	234 [106]	251 [114]	226 [103]	241 [110]

#### [ ] Designates Metric Conversions









#### FEATURES FOR RAWL- CONDENSING UNITS 10, 12.5, 15 & 20 TONS [35.17, 44.0, 52.8 & 70.3 kW]

**CABINET**—Galvanized steel with powder coat paint finish. The powder coat paint finish is high gloss, durable and capable of withstanding a 1000-HR salt spray test per ASTM B117. The unit is of the frame and panel type of construction which allows all access panels to be opened or removed without affecting the structural strength of the unit. Fastening screws are also of the 1000-HR type. Stamped louver panels offer 100% protection for the condenser coil.

BASE PAN—Galvanized steel with powder coat paint finish.

**COMPRESSORS**—The compressor is highly efficient single or tandem scroll compressor set on all models. They are engineered for long life and durability. Unloading (50%) is available on all tandem models. All compressors have inherent high temperature protection. They are mounted on isolators which reduce vibration and noise transmission.

**CONDENSER COIL**—Constructed with copper tubes and aluminum fins mechanically bonded to the tubes for maximum heat transfer capabilities. All coil assemblies are leak tested up to 450 PSIG [3100 kPa] internal pressure.

**REFRIGERANT CONNECTIONS**—All field sweat joints are made external of the unit and are located close to the ground for a neat looking installation.

CRANKCASE HEATERS—Standard on all models.

**LOW AMBIENT CONTROL**—A pressure sensitive fan cycling control allows operation down to 0°F [–17.8°C].

**SERVICE VALVES**—Standard on liquid line and suction line for all models.

SERVICE ACCESS—Control box with separate line and control voltages, as well as compressor and other refrigerant controls are accessible through access panels. An electrical access cover may be opened or removed without affecting normal operation of the unit. Condensor fan motors are equipped with molded plugs for easy removal. Louver panels and end access panel can be removed for coil cleaning.

**HIGH PRESSURE CONTROL**—Manual reset control deactivates system (opens contactor circuit) if abnormally high pressure occurs.

**LOW PRESSURE CONTROL**—Automatic reset control deactivates system if abnormally low pressure or refrigerant loss occurs.

**CONDENSER FAN MOTORS**—Direct drive, single-phase permanently lubricated "PSC" motors with inherent thermal overload.

TRANSFORMER—75VA step-down type, line to 24 volts.

**CONTACTOR**—An electrical switch which operates the compressor and condenser fans. Its 24 volt coil is activated through the high pressure control and low pressure control on a call for cooling.

**TESTING**—All units are run-tested at the factory prior to shipment. Units are shipped with a nitrogen holding charge.

**EQUIPMENT GROUND**—Lug for field connection of ground wire.

**FILTER/DRIER**—Factory installed.

[ ] Designates Metric Conversion	[	][	esign)	ates	Metric	Conv	/ersio	กร
----------------------------------	---	----	--------	------	--------	------	--------	----

# FIELD INSTALLED ACCESSORIES Anti-Short Cycle Timer Kit \_\_\_\_\_ Liquid Line Solenoid Valve \_\_\_\_\_\_

#### **SPECIAL NOTES ON EQUIPMENT:**

Before proceeding with installation, refer to installation instructions packaged with each model, as well as complying with all Federal, State, Provincial, and Local codes, regulations, and practices.

Rheem Sales Company, Inc. P.O. Box 17010, Fort Smith, AR 72917