# **B4VM Series**



24.5 SEER Residential System Indoor Sections Variable Speed Air Handler C6 Series Residential Indoor Coils with EXV



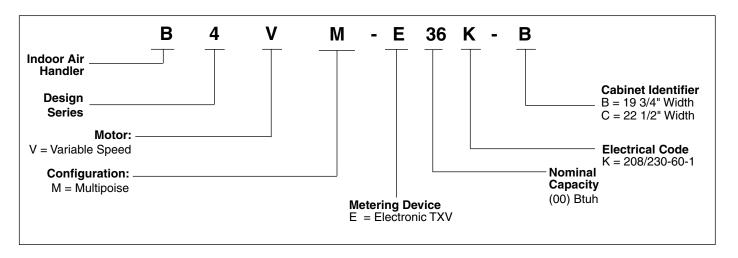
### **WARRANTY**

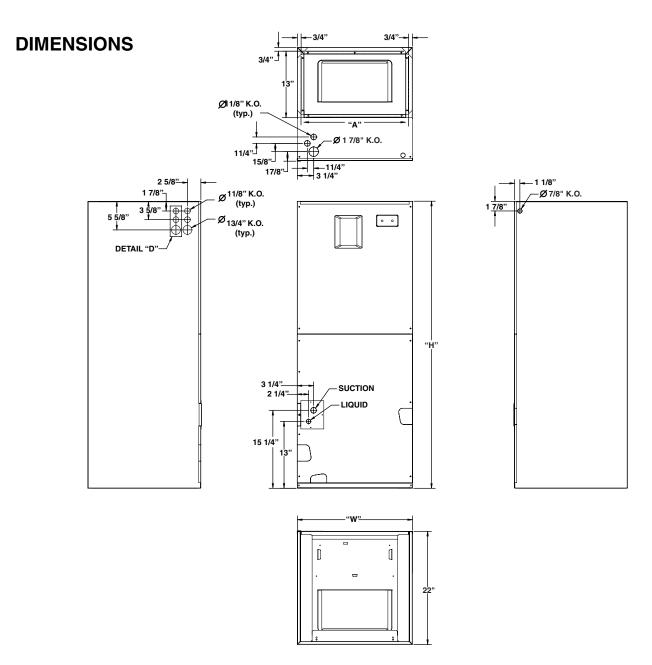
 This product carries a 5-year all parts warranty. When installed with a matched outdoor unit, the air handler will carry the outdoor system warranty. See current warranty document or visit our consumer web site for warranty details.

### **FEATURES and BENEFITS**

- Durable, Attractive Cabinet: Designed using galvanized steel. The door is also galvanized steel, with a polyester urethane finish. The 950 hour salt spray finish resists corrosion 50% better than comparable units. The plastic drain pan is corrosion-resistant.
- **Multi-poised:** Can be used in horizontal, upflow, downflow and vertical applications.
- **Increased Efficiencies:** Air conditioning efficiencies up to 24.5 SEER. Heat pump efficiencies up to 22 SEER.
- **ECM Variable Speed Motor:** Advanced technology allows for automatic selection of cooling airflows and heating airflows to match any application.
- Quiet Blower Operation: Extra quiet and smooth blower on and off cycles.
- Reduced air stratification: This results in improved air quality by optimizing humidity removal and filtration capabilities.
- **Ease-of-Service:** Plug-in wire connections and built-in filter rack makes the air handler easy to service.
- Plug-in Heater Kits: Available in 5 kw 30 kw
- Air Handler Control Board: Controls time-sequencing of heat stages with field-selectable sequence timing.
- Breaker Accessibility: Breaker accessible from front of unit when heater is applied.
- No Fasteners on Sides or Back: Smooth surfaces for ease of installation.
- Cabinet Insulation: 1" insulation with an R-value of 4.2 contributes to quiet operation and prevents cabinet sweating in difficult applications.
- **Designed to meet the requirements 610.2.A.2:** Meets Florida building code requirements for air leakage.

# **MODEL IDENTIFICATION CODE**





# **ELECTRICAL DATA**

				240 VAC, 50 & 60Hz Single Phase				208 VAC, 60Hz Single Phase										
		Aux. Heat Installed (Nom. KW)	NONE	005H	008Н	010H	015H	020H	025H	030H	NONE	005H	008H	010H	015H	020H	025H	030H
Single Circuit		Min. Circuit Amp.	5.8	30.8	44.8	55.8	80.8	105.8	130.8	155.8	5.8	27.4	39.4	49.0	70.7	92.3	113.9	135.6
		Maximum Over-current Rating	15	40	50	60	90	125	150	175	15	30	40	50	80	100	125	150
	Circuit A	Min. Circuit Amp.	5.8	30.8	44.8	55.8	55.8	55.8	55.8	55.8	5.8	27.4	39.4	49.0	49.0	49.0	49.0	49.0
		Maximum Over-current Rating	15	40	50	60	60	60	60	60	15	30	40	50	50	50	50	50
Circuit	Circuit B	Min. Circuit Amp.	-	-	-	-	25.0	50.0	50.0	50.0	-	-	-	-	21.6	43.3	43.3	43.3
Multiple (		Maximum Over-current Rating	-	-	-	-	30	60	60	60	-	-	-	-	25	50	50	50
	Circuit C	Min. Circuit Amp.	-	-	-	-	-	-	25.0	50.0	-	-	-	-	-	-	21.6	43.3
		Maximum Over-current Rating	-	1	-	-	ı	-	30	60	-	-	-	-	-	-	25	50

# **SPECIFICATIONS**

Model Number B4VM-	*E24K-B	*E36K-B	*E48K-C
Nominal cooling capacity - BTUh <sup>1</sup>	24,000	36,000	48,000
Metering Device	EXV	EXV	EXV
Maximum Available Auxilary Heat	20	20	30
Nominal Blower Size (Dia. x Width)	11 x 8	11 x 8	11 x 10
Motor Hp-speeds-type	1/2-VS	1/2-VS	3/4-VS
Filter Size (supplied internal filter rack) <sup>2</sup>	18x20x1	18x20x1	20x20x1
Approximate Shipping Weight, lbs	111	114	154
Height, "H", in.	43-5/16	49-5/16	55-15/16
Width, "W", in.	19-11/16	19-11/16	22-7/16
Supply Air Outlet Dimension, in.	12-7/8 x 18-1/4	12-7/8 x 18-1/4	12-7/8 x 21
Ref. Connection Sizes, in. (suc./liq.)	3/4 - 3/8	7/8 - 3/8	7/8 - 3/8
Range SCFM	500-1110	500-1110	680-1800

See current AHRI Directory for certified combinations and ratings. www.ahridirectory.org
Filter is not supplied with unit.

# **ACCESSORIES**

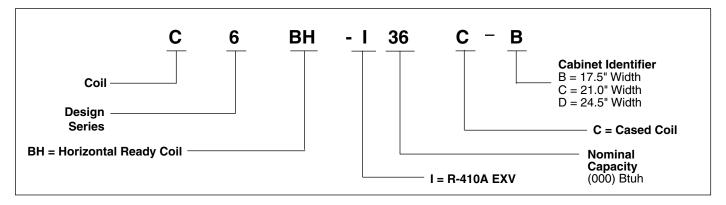
Accessory Kit Decemention	Cabine	et Size	Order	
Accessory Kit Description	В	С	Number	
Down-flow adaptor kit	Х		919321	
Down-now adaptor kit		Х	919322	
Single circuit adaptor for 2 circuit breakers	х	х	913874	
Single circuit adaptor for 3 circuit breakers	n/a	Х	913556	
	Х		903749	
Horizontal conversion kit for vertical-only units	Х		919405	
vortical crity arms		Х	914730	

### 240V Single-Phase Heater Kit Application

_	Matc	hed Units	Order Number				
Nominal KW	24K-B 36K-B	48K-C	With Circuit Breakers	Without Circuit Breakers			
5	Х	Х	904407	904406			
8	Х	Х	904409	904408			
10	Х	Х	904412	904411			
15	Х	Х	904414	n/a			
20	Х	Х	904416	n/a			
25	n/a	Х	904417	n/a			
30	n/a	Х	904418	n/a			

#### C6 COIL

### MODEL IDENTIFICATION CODE



#### **COIL DATA TABLES**

Model C6BH		I24-B	I36-B	136-C	148-C	148-D
Face Area (ft ^2)	4.18	5.58	5.58	6.42	6.42	
Rows		3	3	3	3	3
Fins per inch		14	14	14	14	14
Refrigerant Flow Co	EXV	EXV	EXV	EXV	EXV	
Nominal Airflow (cfm)		800	1,200	1,200	1,500	1,600
Pressure drop at not airflow (in w.c.)	minal	0.12	0.21	0.21	0.30	0.30
Connections:	Liquid Line	3/8	3/8	3/8	3/8	3/8
Inches	Suction Line	3/4	3/4	7/8	7/8	7/8

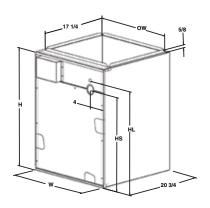
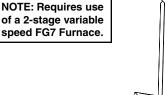


Figure 1. Cased Coil

#### **Cased Coil Dimensions**

Cabinet Identifier		Ove	erall	Top Opening	Bottom Opening	Horizontal Drain Pan Extension	
		W	Н	Α	В	С	
В	124	17 1/2	26	16 1/8	8 3/8	2 3/4	
В	136	17 1/2	26	16 1/8	8 3/8	2 3/4	
C	136	21	30	19 5/8	11 7/8	3 1/4	
C	148	21	26	19 5/8	11 7/8	2 3/4	
D	148	24 1/2	30	23 1/8	15 3/8	3 1/4	



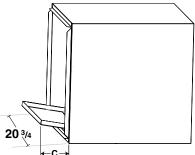


Figure 2. Horizontal Left Configuration with Drain Pan Extension













#### **GENERAL TERMS OF LIMITED WARRANTY**

NORDYNE will furnish a replacement for any part of this product which fails in normal use and service within the first five years of installation, in accordance with the terms of the warranty.

For complete details of the Limited Warranty, including applicable terms and conditions, see your local installer or contact the NORDYNE warranty department for a copy.



COMPLETE COMFORT. GENUINE VALUE. 8000 Phoenix Parkway | O'Fallon, MO 63368-3827