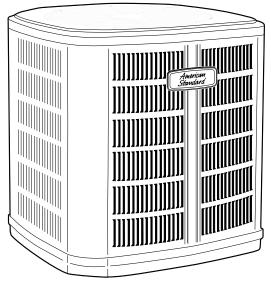


# **Product Data**

### **Split System Heat Pump**

4A6H6018H1000A 4A6H6024H1000A 4A6H6030H1000A 4A6H6036H1000A 4A6H6042H1000A 4A6H6048H1000A 4A6H6060H1000A



**Note:** "Graphics in this document are for representation only. Actual model may differ in appearance."

12-1202-1D-EN





### **Product Specifications**

Model No. (a)	4A6H6018H1000A	4A6H6024H1000A	4A6H6030H1000A	4A6H6036H1000A	
POWER CONNS V/PH/HZ <sup>(b)</sup>	208/230/1/60	208/230/1/60	208/230/1/60	208/230/1/60	
MIN. BRCH. CIR. AMPACITY	12	14	17	18	
BR. CIR. PROT. RTG. — MAX. (AMPS)	20	25	25	30	
COMPRESSOR	DURATION®- SCROLL	DURATION®- SCROLL	DURATION®- SCROLL	DURATION®- SCROLL	
RL AMPS — LR AMPS	9 — 56	10.9 - 62.9	12.8 - 67.8	14.1-72.2	
Outdoor Fan FL AMPS	0.64	0.64	0.64	0.64	
Fan HP	1/8	1/8	1/8	1/8	
Fan Dia (inches)	23	23	27.5	27.5	
Coil	SPINE FIN™	SPINE FIN™	SPINE FIN™	SPINE FIN™	
Refrigerant R-410A	7 LBS., 4 OZ	7 LBS., 5 OZ	8 LBS., 0 OZ	8 LBS., 14 OZ	
LINE SIZE — IN. O.D. GAS (c) (d)	3/4	3/4	3/4	3/4	
LINE SIZE — IN. O.D. LIQ.	3/8	3/8	3/8	3/8	
Charge Spec. Subcooling	8°F	10°F	10°F	10°F	
Dimensions H x W X D Crated (IN.)	38 x 30.1 x 33	38 x 30.1 x 33	42 x 35.1 x 38.7	42 x 35.1 x 38.7	
Weight — Shipping (Ibs.)	208	208	245	246	
Weight — Net (lbs.)	174	174	198	199	
Optional Accessories:					
Anti-short Cycle Timer	TAYASCT501A	TAYASCT501A	TAYASCT501A	TAYASCT501A	
Evaporator Defrost Control	NA	NA	NA	NA	
Rubber Isolator Kit	BAYISLT101	BAYISLT101	BAYISLT101	BAYISLT101	
Extreme Condition Mount Kit	BAYECMT023	BAYECMT023	BAYECMT004	BAYECMT004	
Start Kit	-	-	BAYKSKT263	BAYKSKT263	
Crankcase Heater Kit	BAYCCHT302	BAYCCHT302	BAYCCHT302	BAYCCHT302	
Seacoast Kit	BAYSEAC001	BAYSEAC001	BAYSEAC001	BAYSEAC001	
Low Ambient Kit	BAYLOAM107	BAYLOAM107	BAYLOAM107	BAYLOAM107	
Refrigerant Lineset <sup>(e)</sup>	TAYREFLN7*	TAYREFLN7*	TAYREFLN7*	TAYREFLN7*	
Service Valve Panel Cover	AAYSVPANL3343AA	AAYSVPANL3343AA	AAYSVPANL0044AA	AAYSVPANL0044AA	

(a) Certified in accordance with the Unitary Air-conditioner equipment certification program which is based on AHRI standard 210/240.

(b) Calculated in accordance with N.E.C. Only use HACR circuit breakers or fuses.

(c) Reference the outdoor unit ship-with literature for refrigerant piping length and lift guidelines. Reference the refrigerant piping software pub # 32-3312xx or refrigerant piping application guide SS-APG006-xx for long line sets or specialty applications (xx denotes latest revision).

(d) Trane outdoor condensing units are factory charged with the system charge required for the outdoor condensing unit and 15 feet of tested connecting lines. If connecting line length exceeds 15 feet, then final refrigerant charge adjustment is necessary. Each additional foot over 15 feet requires 0.6 ozs of refrigerant. See the Installer's Guide for full charging instructions.

(e) \* = 15, 20, 25, 30, 40 and 50 foot lineset available.

American Standard . HEATING & AIR CONDITIONING

**Product Specifications** 

Model No. (a)	4A6H6042H1000A	4A6H6048H1000A	4A6H6060H1000A	
POWER CONNS. — V/PH/HZ <sup>(b)</sup>	280/230/1/60	280/230/1/60	280/230/1/60	
MIN. BRCH. CIR. AMPACITY	22	26	31	
BR. CIR. PROT. RTG. — MAX. (AMPS)	35	40	50	
COMPRESSOR	DURATION®- SCROLL	DURATION®- SCROLL	DURATION®- SCROLL	
RL AMPS — LR AMPS	16.7 — 109	18.5 — 124	23.7 — 152.5	
Outdoor Fan FL AMPS	2.80	2.80	2.80	
Fan HP	1/3	1/3	1/3	
Fan Dia (inches)	26.6	27.6	27.6	
Coil	SPINE FIN™	SPINE FIN™	SPINE FIN™	
Refrigerant R-410A	10 LBS., 5 OZ	10 LBS., 9 OZ	10 LBS., 9 OZ	
LINE SIZE — IN. O.D. GAS <sup>(c) (d)</sup>	7/8	7/8	7/8	
LINE SIZE — IN. O.D. LIQ.	3/8	3/8	3/8	
Charge Spec. Subcooling	12°F	8°F	8°F	
Dimensions H x W X D Crated (IN.)	51 x 35.1 x 38.7	51 x 35.1 x 38.7	51 x 35.1 x 38.7	
Weight — Shipping (lbs.)	277	300	301	
Weight — Net (lbs.)	227	250	251	
Optional Accessories:				
Anti-short Cycle Timer	TAYASCT501A	TAYASCT501A	TAYASCT501A	
Evaporator Defrost Control	NA	NA	NA	
Rubber Isolator Kit	BAYISLT101	BAYISLT101	BAYISLT101	
Extreme Condition Mount Kit	BAYECMT004	BAYECMT004	BAYECMT004	
Start Kit	BAYKSKT263	BAYKSKT263	BAYKSKT263	
Crankcase Heater Kit	BAYCCHT301	BAYCCHT301	BAYCCHT301	
Seacoast Kit	BAYSEAC001	BAYSEAC001	BAYSEAC001	
Low Ambient Kit	BAYLOAM103	BAYLOAM103	BAYLOAM103	
Refrigerant Lineset <sup>(e)</sup>	TAYREFLN3*	TAYREFLN3*	TAYREFLN3*	
Service Valve Panel Cover	AAYSVPANL0046AA	AAYSVPANL0046AA	AAYSVPANL0046AA	

(a) Certified in accordance with the Unitary Air-conditioner equipment certification program which is based on AHRI standard 210/240.

 $^{(b)}$  Calculated in accordance with N.E.C. Only use HACR circuit breakers or fuses.

(c) Reference the outdoor unit ship-with literature for refrigerant piping length and lift guidelines. Reference the refrigerant piping software pub # 32-3312xx or refrigerant piping application guide SS-APG006-xx for long line sets or specialty applications (xx denotes latest revision).

(d) Trane outdoor condensing units are factory charged with the system charge required for the outdoor condensing unit and 15 feet of tested connecting lines. If connecting line length exceeds 15 feet, then final refrigerant charge adjustment is necessary. Each additional foot over 15 feet requires 0.6 ozs of refrigerant. See the Installer's Guide for full charging instructions.

(e) \* = 15, 20, 25, 30, 40 and 50 foot lineset available.

#### Sound Power Level

MODEL	A-Weighted Sound Power Level [dB(A)]	Full Octave Sound Power(dB)								
		63 Hz*	125 Hz	250 Hz	500 Hz	1000 Hz	2000 Hz	4000 Hz	8000 Hz	
4A6H6018H1	74	72	69	63	70	70	67	56	49	
4A6H6024H1	71	77	72	68	68	69	60	53	47	
4A6H6030H1	70	75	69	68	68	66	62	57	51	
4A6H6036H1	70	75	69	68	68	66	62	57	51	
4A6H6042H1	72	77	75	72	70	67	62	59	52	
4A6H6048H1	72	77	75	72	70	67	62	59	52	
4A6H6060H1	72	77	75	72	70	67	62	59	52	

Note: Rated in accordance with AHRI Standard 270-2008 \*For Reference Only



### **Accessory Description and Usage**

Anti-Short Cycle Timer — Solid state timing device that prevents compressor recycling until five (5) minutes have elapsed after satisfying call or power interruptions. Use in area with questionable power delivery, commercial applications, long lineset, etc.

**Evaporation Defrost Control** — SPST Temperature actuated switch that cycles the condenser off as indoor coil reaches freeze-up conditions. Used for low ambient cooling to 30°F with TXV.

**Rubber Isolators** — Five (5) large rubber donuts to isolate condensing unit from transmitting energy into mounting frame or pad. Use on any application where sound transmission needs to be minimized.

**Hard Start Kit** — Start capacitor and relay to assist compressor motor startup. Use in areas with marginal power supply, on long linesets, low ambient conditions, etc.

**Extreme Condition Mount Kit** — Bracket kits to securely mount condensing unit to a frame or pad without removing any panels. Use in areas with high winds, or on commercial roof tops, etc.

#### **AHRI Standard Capacity Rating Conditions**

AHRI Standard 210/240 Rating Conditions

- 1. Cooling 80°F DB, 67°F WB air entering indoor coil, 95°F DB air entering outdoor coil.
- 2. High Temperature Heating 47°F DB, 43°F WB air entering outdoor coil, 70°F DB air entering indoor coil.
- 3. Low Temperature Heating 17°F DB air entering indoor coil.
- 4. Rated indoor airflow for heating is the same as for cooling.

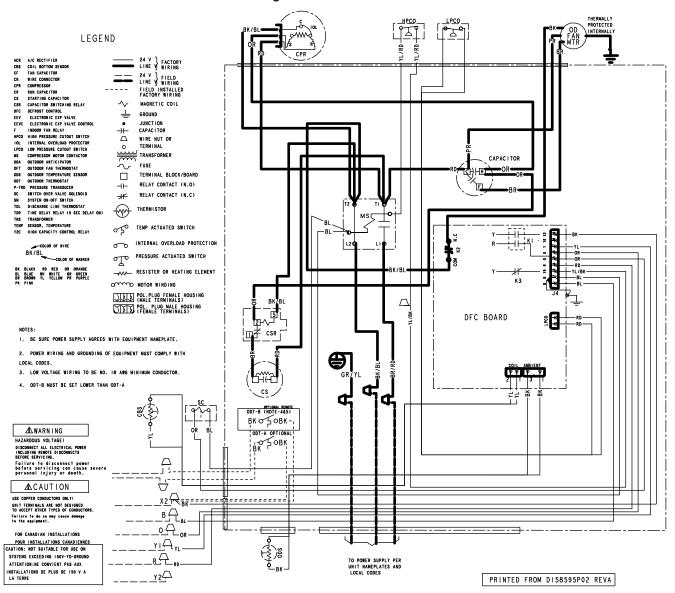
AHRI Standard 270 Rating Conditions – (Noise rating numbers are determiend with the unit in cooling operations.) Standard Noise Rating number is at 95°F outdoor air.

### **Model Nomenclature**

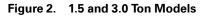
Outdoor Units 1 2 3 4 5 6 7 8 9 10 11 12 13 14 15 4 6 7 8 9 10 11 12 13 14 15 4 6 7 10 0 0 0 4 7 4 10 0 0 0 4 7 4 10 0 0 0 4 7 4 10 0 0 0 4 7 4 10 0 0 0 0 4 7 4 10 0 0 0 0 0 0 0 0 0 0 0 0 0 0 0 0 0
RefrigerantType   2 = R-22   4 = R-410A
A,T = American Standard
Product Type 6, W = Split Heat Pump 7, T = Split Cooling
Product Family
Family SEER 3 = 13 6 = 16 0 = 20 4 = 14 8 = 18 5 = 15 9 = 19
Split System Connections 1-6Tons 0 = Brazed
Nominal Capacity in 1000s of BTUs
Major Design Modifications
Power Supply
Secondary Function
Minor Design Modifications
Unit Parts Identifier ————

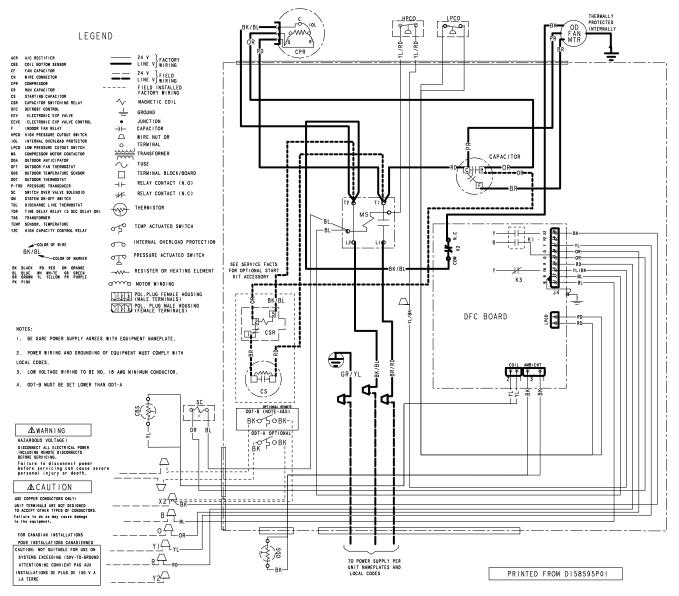
American Standard.

### **Schematic Diagrams**

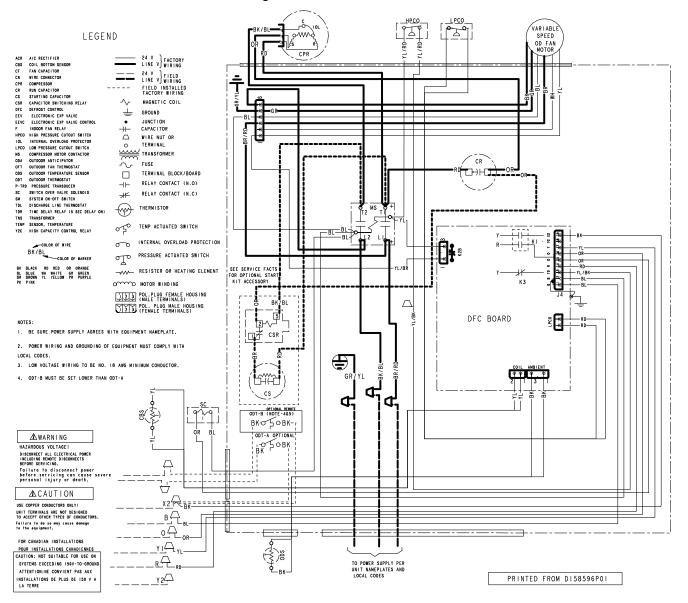


#### Figure 1. 2.0 Ton Models





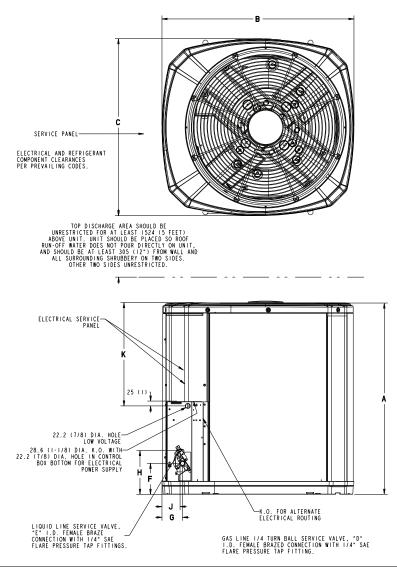
#### **Schematic Diagrams**



#### Figure 3. 3.5 - 5.0 Ton Models

American Standard.

## **Outline Drawing**



Model	Base	А	В	С	D	E	F	G	Н	J	К
4A6H6018H	3	832 (32-3/4)	829 (32-5/8)	756 (29-3/4)	3/4	3/8	127 (5)	76 (3)	197 (7-3/4)	60 (2-3/8)	508 (20)
4A6H6024H	3	832 (32-3/4)	829 (32-5/8)	756 (29-3/4)	3/4	3/8	127 (5)	76 (3)	197 (7-3/4)	60 (2-3/8)	508 (20)
4A6H6030H	4	943 (37-1/8)	946 (37-1/4)	870 (34-1/4)	3/4	3/8	143 (5-5/8)	98 (3-7/8)	219 (8-5/8)	86 (3-3/8)	508 (20)
4A6H6036H	4	943 (37-1/8)	946 (37-1/4)	870 (34-1/4)	3/4	3/8	143 (5-5/8)	98 (3-7/8)	219 (8-5/8)	86 (3-3/8)	508 (20)
4A6H6042H	4	1147 (45-1/8)	946 (37-1/4)	870 (34-1/4)	7/8	3/8	152 (6)	98 (3-7/8)	219 (8-5/8)	86 (3-3/8)	813 (32)
4A6H6048H	4	1147 (45-1/8)	946 (37-1/4)	870 (34-1/4)	7/8	3/8	152 (6)	98 (3-7/8)	219 (8-5/8)	86 (3-3/8)	813 (32)
4A6H6060H	4	1147 (45-1/8)	946 (37-1/4)	870 (34-1/4)	7/8	3/8	152 (6)	98 (3-7/8)	219 (8-5/8)	86 (3-3/8)	813 (32)



### **Mechanical Specification Options**

#### General

The Outdoor Units are fully charged from the factory for up to 15 feet of piping. This unit is designed to operate at outdoor ambient temperatures as high as 115°F. Cooling capacities are matched with a wide selection of air handlers and furnace coils that are AHRI certified. The unit is certified to UL 1995. Exterior is designed for outdoor application.

#### Casing

Unit casing is constructed of heavy gauge, galvanized steel and painted with a weather-resistant powder paint finish on all louvered panels and the fan top panel. The corner panels are prepainted. All panels are subjected to our 1,000 hour salt spray test. The base is made of a CMBP-G30 weatherproof material to resist corrosion.

#### **Refrigerant Controls**

Refrigeration system controls include condenser fan, compressor contactor and high pressure switch. High and low pressure controls are inherent to the compressor. A factory supplied liquid line drier is standard. Some models may require field installation.

#### Compressor

The compressor features internal over temperature, pressure protection and total dipped hermetic motor. Other features include: Centrifugal oil pump and low vibration and noise.

#### Condenser Coil

The outdoor coil provides low airflow resistance and efficient heat transfer. The coil is protected on all four sides by louvered panels.

#### Low Ambient Cooling

As manufactured, this system has a cooling capacity to 55°F. The addition of an evaporator defrost control permits operation to 40°F. The addition of an evaporator defrost control with TXV permits low ambient cooling to 30°F.

**Thermostats**—Cooling only and heat/cooling (manual and automatic change over). Sub-base to match thermostat and locking thermostat cover.

Evaporator Defrost Control - See Low Ambient Cooling.

American Standard. Notes



American Standard.

American Standard optimizes the performance of homes and buildings around the world. A business of Ingersoll Rand, the leader in creating and sustaining safe, comfortable and energy efficient environments, American Standard offers a broad portfolio of advanced controls and HVAC systems, comprehensive building services, and parts. For more information, visit www.americanstandardair.com.

American Standard has a policy of continuous product and product data improvements and reserves the right to change design and specifications without notice. ©2016 American Standard Heating & Air Conditioning 12-1202-1D-EN 23 Feb 2016

Supersedes 12-1202-1C-EN (January 2016)

